369919a 1 04.30.15

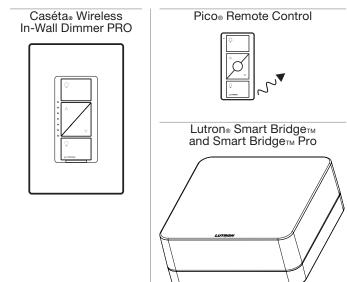
### Caséta® Wireless In-Wall Dimmer PRO

The Caséta® Wireless In-Wall Dimmer PRO controls lighting loads, both directly and remotely when paired with Pico® remote controls, providing a system that delivers convenience and ease of installation.

The Caséta<sub>®</sub> Wireless In-Wall Dimmer PRO uses Lutron<sub>®</sub> patented Clear Connect<sub>®</sub> RF Technology which enables wireless communication with Pico<sub>®</sub> remote controls and the Lutron<sub>®</sub> Smart Bridge<sub>™</sub> and Smart Bridge<sub>™</sub> Pro.

#### **Features**

- The Caséta® Wireless In-Wall Dimmer PRO provides dimming of multiple load types and, when paired with Pico® remote controls, allows remote control from anywhere in the space.
- When used with the Lutron® Smart Bridge™ or Smart Bridge™ Pro, the Caséta® Wireless In-Wall Dimmer PRO may be programmed via the Lutron® app, incorporated into lighting scenes, scheduled for daily events, and controlled from anywhere in the world¹.
- Lutron® patented Clear Connect® RF Technology works through walls and floors.
- Includes Front Accessible Service Switch (FASS™) for safe lamp replacement.
- Neutral-optional dimmer is ideal for retrofit applications when used in two-wire mode.
- Compatible with Lutron<sub>®</sub> Hi-lume<sub>®</sub> A-Series LTE LED driver, PHPM interfaces and GRX-TVI interfaces.
  Neutral wire is required for drivers and interfaces.
- Works with compatible dimmable LEDs as well as incandescent, halogen, and halogen-based MLV loads.
- Compatible with dimmable ballasts.



### Load Types and Capacity<sup>2</sup>

See www.casetawireless.com/bulblist for the latest list of compatible bulbs.





iOS is a registered trademark of Cisco in the U.S. and other countries and is used under license. Android is a registered trademark of Google Inc.

## **LUTRON** SPECIFICATION SUBMITTAL

Job Name:	Model Numbers:
Job Number:	

<sup>&</sup>lt;sup>1</sup> The Lutron<sub>®</sub> app is required for setup and use with the Smart Bridge™ and Smart Bridge™ Pro. The Lutron<sub>®</sub> app is compatible with iOS<sub>®</sub> devices version 6.0 or later and Android<sub>®</sub> devices 4.0 or later.

<sup>&</sup>lt;sup>2</sup> See **Ganging and Derating** section.

369919a 2 04.30.15

Page

## **Specifications**

### **Regulatory Approvals**

- cULus Listed
- NOM certified
- FCC approved. Complies with the limits for a Class B digital device, pursuant to Part 15 of the FCC Rules
- Industry Canada certified
- IFTEL certified

#### **Power**

### **Key Design Features\***

- Tested to withstand electrostatic discharge without damage or memory loss, in accordance with IEC 61000-4-2.
- Tested to withstand surge voltages without damage or loss of operation, in accordance with IEEE C62.41-1991 Recommended Practice on Surge Voltages in Low-Voltage AC Power Circuits.
- Dimmers always operate locally and do not require system control.
- Power failure memory: should power be interrupted, the control will return to its previously set level prior to the interruption when power is restored.
- Uses Lutron<sub>®</sub> Claro<sub>®</sub> wallplates or designer-style wallplates from other manufacturers. Wallplates are sold separately.
- Lutron<sub>®</sub> Claro<sub>®</sub> wallplates snap on with no visible means of attachment.
- Requires a 1-gang U.S. wallbox. 3½ in (89 mm) deep recommended, 2¼ in (57 mm) deep minimum.

**SPECIFICATION SUBMITTAL** 

Green LEDs indicate load status.

## System Communications and Capacity

- The Caséta<sub>®</sub> Wireless In-Wall Dimmer PRO communicates with Pico<sub>®</sub> remote controls and Lutron Smart Bridge<sub>™</sub> or Smart Bridge<sub>™</sub> Pro via radio frequency (RF).
- The Caséta<sub>®</sub> Wireless In-Wall Dimmer PRO must be located within 60 ft (18 m) line-of-sight or 30 ft (9 m) through walls, of Pico<sub>®</sub> remote controls and Smart Bridge<sub>™</sub> or Smart Bridge<sub>™</sub> Pro.

#### **Device limits**

- Pico<sub>®</sub> remote controls only: up to 10 Pico<sub>®</sub> remote controls may be paired to each Caséta<sub>®</sub> Wireless In-Wall Dimmer PRO (with no Smart Bridge<sub>™</sub> installed).
- Smart Bridge™ or Smart Bridge™ Pro system: up to 50 total wireless devices (Caséta® Wireless dimmers/ switches, Pico® remote controls) are supported per system. Smart Bridge™ or Smart Bridge™ Pro counts as one device.

#### **Environment**

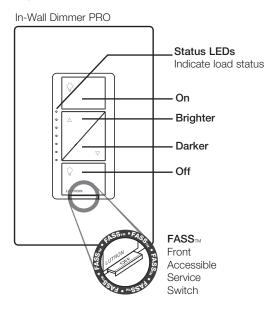
 Ambient operating temperature: 32 °F to 104 °F (0 °C to 40 °C), 0%-90% humidity, non-condensing. Indoor use only.

all the state of t			
Job Name:	Model Numbers:		
Job Number	r:		

For advanced features, tips on how to use Caséta<sub>®</sub> Wireless dimmers with LEDs, the complete Caséta<sub>®</sub> Wireless product line, and more, please visit www.casetawireless.com/features

369919a 3 04.30.15

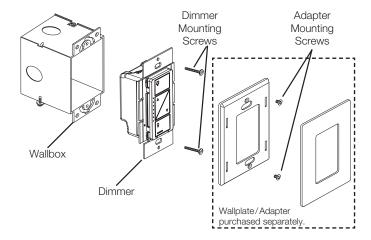
# Operation



### **IMPORTANT NOTICE:**

**FASS**™ – Front Accessible Service Switch – to service load, remove power by pulling the FASS™ switch out completely on Switch. After servicing load, push the FASS™ switch back in fully to restore power to the control.

# Mounting



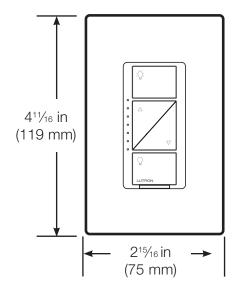
### **<b>\$LUTRON.** SPECIFICATION SUBMITTAL

Job Name:	Model Numbers:
Job Number:	

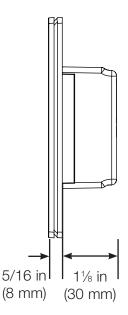
369919a 4 04.30.15

## **Dimensions**

### **Front View**

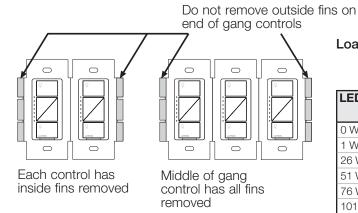


### Side View



# Ganging and Derating

When ganging with other controls in the same wallbox, derating is required. See Load Type and Capacity chart.



Load Type and Capacity*		Δ	<b>B B</b>	3 0 3
LED Total Wattage		Incandescent	/Halogen Tota	al Wattage <b>O</b>
0 W	+	1000 W	800 W	600 W
1 W – 25 W	+	900 W	750 W	550 W
26 W – 50 W	+	800 W	700 W	500 W
51 W – 75 W	+	700 W	600 W	450 W
76 W – 100 W	+	600 W	500 W	400 W
101 W – 125 W	+	500 W	400 W	300 W
126 W – 150 W	+	400 W	300 W	200 W
151 W – 175 W	+	300 W	200 W	100 W
176 W – 200 W	+	200 W	100 W	50 W
201 W – 225 W	+	100 W	50 W	0 W
226 W – 250 W	+	0 W	0 W	0 W

- Mixing bulb types (using a combination of LED and incandescent/halogen bulbs) reduces maximum wattage as shown in the chart above.
- In-Wall Dimmer PRO has a minimum load requirement of 10 W with neutral connected (25 W without neutral) or one bulb from the compatible bulb list.
- \* See www.casetawireless.com/bulblist for the latest list of compatible bulbs.

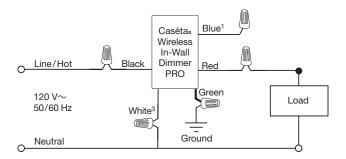
### **<b>\*\*LUTRON.** SPECIFICATION SUBMITTAL

Job Name:	Model Numbers:
Job Number:	

369919a 5 04.30.15

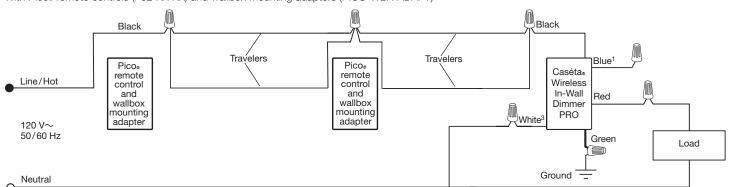
## Wiring Diagrams

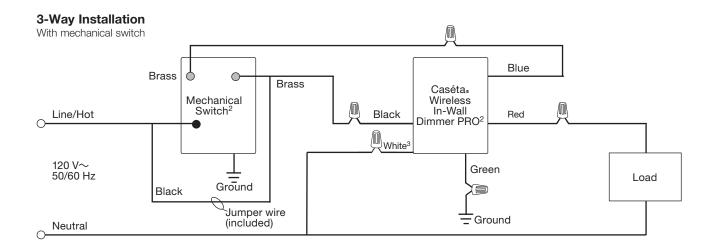
#### **Single Location Installation**



#### **Multi-Location Installation**

With Pico® remote controls (PJ2-XX-XX) and wallbox mounting adapters (PICO-WBX-ADAPT)





- When using controls without mechanical 3-way switch, cap the blue terminal. **Do not** connect the blue wire to any other wiring or to ground.
- Location of Caséta<sub>®</sub> Wireless In-Wall Dimmer PRO and mechanical switch may be reversed.
- Neutral connection optional except for MLV loads, LED drivers, PHPM-PA, PHPM-3F, GRX-TVI.

#### **\*\*LUTRON.** SPECIFICATION SUBMITTAL

Job Name:	Model Numbers:
Job Number:	

369919a 6 04.30.15

# Colors and Finishes

#### **Gloss Finishes**



Due to printing limitations, colors and finishes shown cannot be guaranteed to perfectly match actual product colors.

## **\$\infty LUTRON.** SPECIFICATION SUBMITTAL

Job Name:	Model Numbers:
Job Number:	