# Pico<sub>®</sub> Wireless Control

NEW

Adjust lights and shades from anywhere in the room









On the wall

On the table

In your hand

# Add a new control wherever you want it

- -On any wall surface
- -On a tabletop or desk
- -In your car, purse, or pocket

# Easy to install

- -No need to cut holes or pull new wires
- -Battery operated requires no external power or wiring (10-year battery life)

# • Ultra-reliable operation

- -Lutron patented Clear Connect<sub>®</sub> RF technology
- -Wireless signal works around corners and through walls
- -Compatible with all Lutron wireless systems

# Typical applications include:

#### Residential

- Bedroom
- Living room
- Car

## Commercial

- Hotel questroom
- Conference room
- Private office

#### Visit:

#### www.lutron.com/Pico for:

- Specification submittals
- Information about compatible Lutron systems
- Additional product information

### **Order Now:**

Call 1.888.588.7661



# Pico<sub>®</sub> wireless control

# Add a new control wherever you want it



## On the wall

Add a new control without cutting or wiring. You can install the Pico directly on any wall surface in minutes.



### On a table

Mount the Pico to a pedestal and you have a simple and elegant tabletop control.



## In your hand

Use the Pico as handheld remote, and adjust the lights or shades.



In your car

Clip a Pico to your car's visor and turn on the lights as you pull into the driveway. You'll never have to walk into a dark home again.

# Communicates via Lutron Clear Connect<sub>®</sub> RF technology

Compatible with:

# Residential systems

- HomeWorks® QS
- RadioRA<sub>®</sub> 2
- Caséta Wireless





# Commercial systems

- Energi Savr Node™
- Quantum<sub>®</sub>
- GRAFIK Eye® QS Wireless
- Energi TriPak<sub>®</sub>



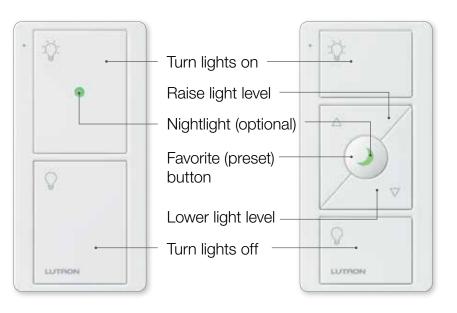
# Shading solutions

- Sivoia® QS wireless
- Sivoia<sub>®</sub> QS Triathlon<sub>®</sub> solutions



# **Product information**

## **Button Functions**



Pico<sub>®</sub> wireless control with nightlight, 2-button


Pico wireless control with nightlight, 3-button with raise/lower

Coming soon—
Pico with nightlight

The nightlight glows continuously, so it's easy to locate the Pico and turn on the lights in the dark.

- Available in two versions:
- -2-button
- -3-button with raise/lower
- 3-year battery life

## **Accessories**



# Claro<sub>®</sub> wallplate (CW-1-WH)

- Provides a clean, screwless look
- Available with 1-6 openings



# Wallplate bracket (PICO-WBX-ADAPT)

- Use to surfacemount the Pico to a wall
- Required when mounting Pico over a 120V wallbox



# Car visor clip (PICO-CAR-CLIP)

 Insert the Pico into the clip for convenient control from your car



Tabletop pedestal

(L-PED1-, L-PED2\*-, L-PED3-, L-PED4-)

 Single, double, triple, and quadruple pedestals available

<sup>\*</sup> Double pedestal shown

# Pico<sub>®</sub> ordering information

## **Build a Standard Pico Model Number**

## PJ2-XXXX-GXX-XXX

**Button Marking Code** Color Code

**Button Configuration Code** 

## Coming Soon—build a Pico with Nightlight Model Number

## PJN-XXXX-GXX-L01

Color Code

Button Configuration Code\*

## **Button Configuration Codes:**

Button Configuration	Code
2-button	2B
2-button with raise/lower	2BRL
3-button	3B
3-button with raise/lower	3BRL

#### Color Codes:

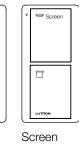
Gloss Color	<u>Code</u>
White	WH
Black	BL
Ivory	IV
Light Almond	LA
White/Gray	WG**

## **Button Marking Codes:**

### 2-button

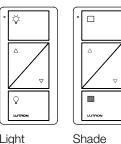
Ö:

Q



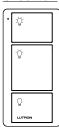
Light\* (LO1) (S08)

### 2-button with raise/lower



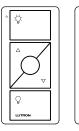
Light (L01)

## 3-button

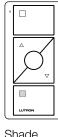


Light (L01)

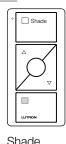
#### 3-button with raise/lower



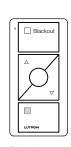
Light\* (LO1)



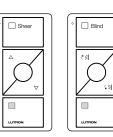
Shade (icons) (S01)



Shade (text) (S02)

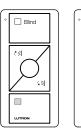


Blackout (S03)

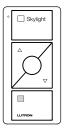


Sheer (S04)

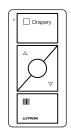
(icons) (S01)



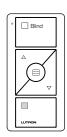
Blind (S05)



Skylight (S06)



Drapery (S07)



Horizontal Sheer Blind (S09)

- \* Coming soon—Pico with nightlight will be available in 2-button (2B) or 3-button with raise/lower (3BRL) only
- \*\* On and Raise buttons are White; Preset, Lower, and Off buttons are Gray

#### www.lutron.com/Pico

World Headquarters 1.610.282.3800 Technical Support Center 1.800.523.9466 (Available 24/7) Customer Service 1.888.588.7661



